

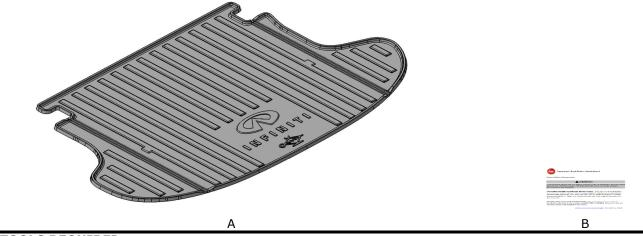
GENUINE PARTS

INSTALLATION INSTRUCTIONS

DESCRIPTION:	Cargo Tray
APPLICATION:	QX70
PART NUMBER:	999C3 EV000BK / 999C3 E2000BK (Black)
	999C3 FV/002BF / 999C3 F2002BF (Beige)

KIT CONTENTS:

Item	Qty.	Part Description	Service Part Number
Α	1	Cargo Tray	999C3 Exxxx
В	1	Installation Instruction Replacement Template	999V2 AW000



TOOLS REQUIRED:

• No tools required.

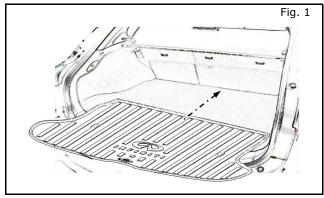
PRE-INSTALLATION WARNINGS, CAUTIONS, CRITICAL STEPS, and NOTES:

• Dealer Installation Recommended. Instructions may refer to Service Manual.

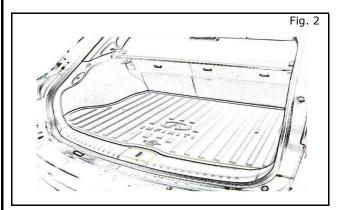
A WARNING

• Your tray is designed to transport normal cargo contents. Flammable or dangerous materials should not be transported in your vehicle at any time.

INSTALLATION PROCEDURE:



1) Place tray (item A) in rear cargo area (Fig. 1).



2) Ensure tray sits flat on floor (Fig. 2).